SECURITIES TRADING IN THE FIRST QUARTER OF 2022

In the first quarter of 2022, a total of 59 trading sessions worth 119.83 billion MNT were made. Specifically, 96.3 million shares of 130 joint-stock companies were traded for 95.4 billion MNT in the secondary markets; 53,200 securities were traded in the primary and secondary markets of asset-backed securities for 5.3 billion MNT; 2.6 million units were traded in the secondary market of investment funds for 1.2 billion MNT; and 102,000 bonds were traded for 17.9 billion MNT in the secondary markets of the company's bonds.

During the reporting period, an average of 1.7 million securities were traded for 2 billion MNT per day.

Types of securities		First quarter of 2021		First quarter of 2022	
		Volume (000)	Value ('000 000 000)	Volume ('000 000)	Value ('000 000 000)
Shara	Primary market	-	-	-	-
Share	Secondary market	245,668.15	65.93	96,311.00	95.40
	Primary market	10.00	4.00	4.00 50.00	
Asset-backed securities	Secondary market	0.35	0.14	3.24	0.32
Company bond	Primary market	-	-	-	-
. ,	Secondary market	4.63	0.47	102.07	17.89
Investment fund	Primary market	-	-	-	-
	Secondary market	7,163.11	1.31	2,623.33	1.21
Tota	119.83				
	66,80				

Securities trading /2022.03.31/

ACTIVELY TRADED 30 SECURITIES

Securities	In numbers '000	Nº	Securities	By value '000 000
APU	32,719	1	APU	49,189.64
Monos khuns	17,098	2	Ard financial group	15,457.16
Mandal Insurance	12,121	3	Khusug Trade	14,264.14
Central Express CVS	4,569	4	Monos khuns	2,166.77
Gobi	3,878	5	Tumen shuvuut	1,885.84
LendMN	3,252	6	Ard Insurance	1,678.41
Ard credit	3,074	7	Mandal Insurance	1,422.00
Tumen shuvuut	2,946	8	Erdene Resource Development Corporation	1,134.89
Remicon	2,634	9	Gobi	1,114.57
Ard financial group	1,921	10	Central Express CVS	863.86
Davaanbulag	1,730	11	Ulsyn ikh delguur	701.00
Ard Insurance	1,678	12	Talkh-Chikher	611.86
Darkhan Nekhii	1,434	13	Ard credit	518.27
Erdene Resource Development Corporation	1,306	14	Invescore NBFI JSC	423.85
Hermes centre	1,105	15	Makhimpex	416.01
Mongol Basalt	768	16	Davaanbulag	392.64
Erdenes solutions	709	17	Bogd Bank	375.15
Suu	647	18	Suu	374.30
Bodi Insurance	351	19	Mongol shevro	250.09
Itools	294	20	TenGerLeague Media Group	199.60
Ulsyn ikh delguur	195	21	Tavantolgoi	185.22
Khusug Trade	195	22	Mic holding	183.76
Uvs Chatsargana	190	23	Bulgan undarga	181.16
Nogoon hugjil undesnii negdel	169	24	Mongol Basalt	158.20
Bogd Bank	148	25	LendMN	136.43
Makhimpex	114	26	Hermes centre	136.16
Genco tour bureau	111	27	Bayangol Hotel	134.99
Tandem invest	110	28	Materialimpex	95.47
Invescore NBFI JSC	104	29	Uvs Chatsargana	69.91
Khukh gan	68	30	Darkhan khuvun	62.00
Total	95,637			94,783.36
Percentage of total shares	99.30			99.33

20 SECURITIES WITH MOST GROWTH

Coourition	In numbers	Closing price		Price change	
Securities	'000 '	2022.03.31	2021.03.31	MNT	%
Bulgan undarga	1.24	101,000.00	6,165.00	94,835.00	1,538.28
TenGerLeague Media Group	9.46	18,000.00	1,954.00	16,046.00	821.19
Mandalgobi impex	0.05	813.33	135.00	678.33	502.47
Monnoos	0.89	10,000.00	1,900.00	8,100.00	426.32
Undurkhaan	0.08	5,750.00	1,200.00	4,550.00	379.17
Khuvsgul usan zam	0.00	1,930.00	450.00	1,480.00	328.89
Khunnu menegment	0.06	1,490.00	427.00	1,062.11	248.22
Kuvsgul khuns	0.01	3,275.00	1,000.00	2,275.00	227.50
Altain zam	0.00	170,000.00	55,000.00	115,000.00	209.09
Mon-It buligaar	0.03	14,900.00	5,100.00	9,800.00	192.16
Erchim Bayan-Ulgii	0.05	2,700.00	1,000.00	1,700.00	170.00
Tumen shuvuut	2,945.80	575.06	213.72	361.34	169.07
Suu	646.56	530.95	212.82	318.13	149.48
Ulsyn ikh delguur	194.89	4,302.00	1,727.00	2,575.00	149.10
Kherlen Khivs	0.01	102.00	42.00	60.00	142.86
Khorin Khoyordugaar Baaz	0.01	900.00	379.00	521.00	137.47
Talkh-Chikher	20.50	33,400.00	14,200.00	19,200.00	135.21
Standart Noos	3.51	600.00	260.00	340.00	130.77
Gan Kherlen	0.01	12,160.00	5,320.00	6,840.00	128.57
APU	32,719.43	1,572.00	746.58	825.42	110.56

20 SECURITIES WITH MOST DECLINE

Securities	In numbers	Closing	Closing price		Price change	
Securilles	'000	2022.03.31	2021.03.31	MNT	%	
Bulgan undarga	1.24	101,000.00	6,165.00	94,835.00	1,538.28	
TenGerLeague Media Group	9.46	18,000.00	1,954.00	16,046.00	821.19	
Mandalgobi impex	0.05	813.33	135.00	678.33	502.47	
Monnoos	0.89	10,000.00	1,900.00	8,100.00	426.32	
Undurkhaan	0.08	5,750.00	1,200.00	4,550.00	379.17	
Khuvsgul usan zam	0.00	1,930.00	450.00	1,480.00	328.89	
Khunnu menegment	0.06	1,490.00	427.00	1,062.11	248.22	
Khuvsgul khuns	0.01	3,275.00	1,000.00	2,275.00	227.50	
Altain zam	0.00	170,000.00	55,000.00	115,000.00	209.09	
Mon-It buligaar	0.03	14,900.00	5,100.00	9,800.00	192.16	
Erchim Bayan-Ulgii	0.05	2,700.00	1,000.00	1,700.00	170.00	
Tumen shuvuut	2,945.80	575.06	213.72	361.34	169.07	
Suu	646.56	530.95	212.82	318.13	149.48	
Ulsyn ikh delguur	194.89	4,302.00	1,727.00	2,575.00	149.10	
Kherlen Khivs	0.01	102.00	42.00	60.00	142.86	
Khorin Khoyordugaar Baaz	0.01	900.00	379.00	521.00	137.47	
Talkh-Chikher	20.50	33,400.00	14,200.00	19,200.00	135.21	
Standart Noos	3.51	600.00	260.00	340.00	130.77	
Gan Kherlen	0.01	12,160.00	5,320.00	6,840.00	128.57	
APU	32,719.43	1,572.00	746.58	825.42	110.56	

Block trades

During the reporting period 32.4 million shares worth MNT 46.4 billion were traded on block trades. This is 48.68 percent of the total share trading value.

Nº	Symbol	Securities	In numbers '000	By value '000 000
1	AARD	Ard financial group	147.12	971.40
2	AIC	Ard Insurance	749.00	711.55
3	APU	APU	29,333.81	43,316.05
4	DBL	Davaanbulag	1,729.70	392.64
5	ERDN	Erdene Resource Development Corporation	315.28	250.65
6	HVL	Khuvsgul	48.69	3.54
7	MVO	Mongol shevro	25.28	250.01
8	TCK	Talkh-Chikher	18.00	540.00
9	ULZ	Ulzii-Dundgobi	6.80	0.68
		Total	32,374	46,437

BLOCK TRADES

Market capitalization

The market capitalization reached 5 trillion 375.7 billion MNT, this figure is 1.7 trillion MNT or 45.61 percent higher than from the same period of the previous year.

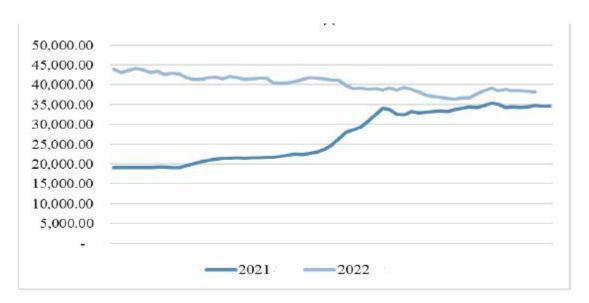
30 SECURITIES OF THE HIGHEST MARKET CAPITALIZATION

Securities	Market capitalization / '000 000 000 /			
APU	1671.00			
Tavantolgoi	362.86			
Mic holding	305.46			
Invescore NBFI JSC	285.48			
Erdene Resource Development Corporation	259.67			
Gobi	226.23			
Mongol Insurance	224.78			
Suu	182.15			
Bogd Bank	152.50			
Ulsyn ikh delguur	151.11			
Ard financial group	147.51			
Central Express CVS	145.45			
Tumen shuvuut	115.01			
TenGerLeague Media Group	108.00			
Mongol shuudan	99.43			
UB-BUK	85.37			
Mandal Insurance	63.10			
Gutal	54.50			
Mandal Future Growth	47.60			
Monos khuns	47.24			
Ard credit	39.17			
Talkh-Chikher	34.19			
Bodi Insurance	31.50			
LendMN	28.81			
Darkhan Nekhii	25.28			
Ard Insurance	24.14			
Berkh Uul	23.83			
Tandem invest	23.64			
Shivee Ovoo	20.13			
Baganuur	19.93			
Total	5,005.04			
Percentage	93.04			

INDEX

TOP 20 Index

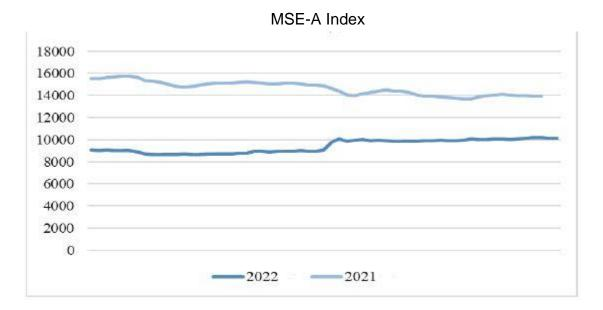
During the reporting period, TOP-20 index reached its 52 weeks high at 44,119.22 units and 36,365.30 units at its lowest, with the average being 40,270.89 units. The TOP-20 index stood at 38,096.88 units indicating an increase of 3,461.23 units or 9.99 % compared to the same period of the previous year.



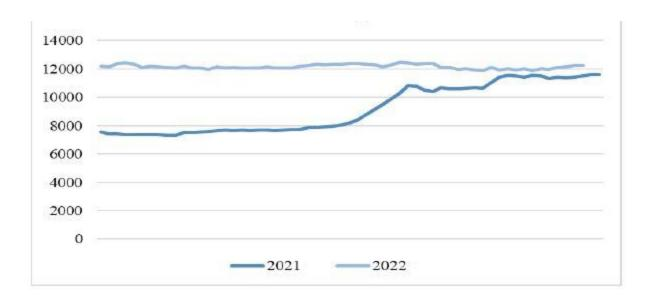


MSE A, MSE B Index

During the reporting period, MSE-A index reached its 52 weeks high at 15,779.73 units and 13,680.92 units at its lowest, with the average being 14,657.57 units. The MSE-A index stood at 13,902.71 units indicating an increase of 3,753.39 units or 36.98 % compared to the same period of the previous year.



During the reporting period, MSE-B index reached its 52 weeks high at 12,488.82 units and 11,863.47 units at its lowest, with the average being 12,161.91 units. The MSE-B index stood at 12,229.99 units indicating an increase of 619.41 units or 5.33 % compared to the same period of the previous year.





TRADING DIVISION